D | DROP-INS

Cool Breeze Air Flow Drop-In

Forced Air Cold Pan

JOB	I I E IVI #	QIY#_	
MODEL NUI	MBFR.		

- □ CBDI-3
- □ CBDI-4
- □ CBDI-5
- □ CBDI-6

ELECTRICAL

• On/Off switch and pilot light are supplied in a remote mounted control box which is factory connected to the main control box via flexible conduit. Mounting this box requires a 2-3/8"W x 3-3/8"H cut-out opening in operator side of cabinet

REFRIGERATION SYSTEM

- 1/3 horsepower fan cooled condensing unit with an expansion valve and fin and tube evaporator coil
- Environmentally safe 134A refrigerant

NSF/ANSI STANDARD 7

This unit is listed with CSA in NSF/ANSI Standard 7 for design and construction and has been performance tested for the storage of potentially hazardous foods. The performance test criteria is holding a food-like media at or below 41°F without any freezing for four hours at 86°F ambient temperature.

WARRANTY

• One year parts and labor. Warranty is detailed on inside front cover of the price list.

SHIPPING INFORMATION

- Shippping Weight:290Shipping Cubic Feet:36.7Freight Class:92.5

- - 120 volts single-phase, 8.0 amps

Adjustable adapter bars can be custom configured

for many pan sizes and salad bar layout

4CB-DI - fully insulated Cool Breeze Drop-in

The innovative "Cool Breeze" technology allows you to maintain product at 41 degrees Fahrenheit or less yet requires no ice. This Dropin unit cascades a "Cool Breeze" of air over the product without drying it out or causing freezer burn.

STANDARD FEATURES

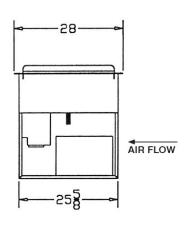
- 14-gauge stainless steel top with a feathered down edge on all sides
- Well is 4-3/4" deep with interior stainless steel parts easily removed for cleaning
 Well is enclosed with insulation on sides, ends and bottom
- Electronic thermostat for better temperature control
- A 1" drain is built into the bottom of the well to the right from the operator's side
 Gentle airflow keeps product drying to a minimum
 Uses environmentally friendly 404 refrigerant
 Digital temperature display and control of temperature and defrost
 Easily disassembled without tools for thorough cleaning

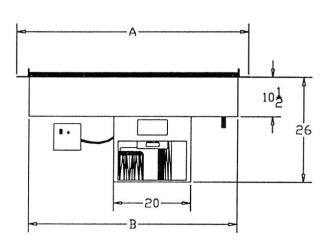


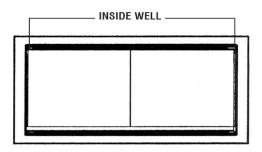
D | DROP-INS

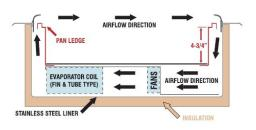
Cool Breeze Air Flow Drop-In

Forced Air Cold Pan









Model#	Cutout Dimensions	(A)	Width	(B)	Inside well Dimensions	Amps @ 120V*	Ship Cu. Ft.	Ship Wt. (Ibs)
CBDI-3	44-3/4" x 26-1/2"	46"	28"	44"	40" x 20-1/16"	8	36.7	290
CBDI-4	58-3/4" x 26-1/2"	60"	28"	58"	54" x 20-1/16"	8	41.3	315
CBDI-5	72-3/4" x 26-1/2"	74"	28"	72"	68" x 20-1/16"	8	46	340
CBDI-6	86-3/4" x 26-1/2"	88"	28"	86"	82" x 20-1/16"	8	50.7	365

